



# NORTHERN PARALLELS

PREMIUM VINYL PLANK & TILE

# NORTHERN PARALLELS



Northern Parallels is a new series of LVT visual options that are inspired by nature and correlate to our Northern Timbers designs and colors. A variety of 24 new planks and tiles vary in size from our standard offering to provide unique design opportunities, featuring a palette that complements our 70 colors of wall base, rubber tile and tread.





288 pyrenees

286 alps

287 dolomites

Coordinating Roppe tile, tread and wall base colors:



### DESERT COLLECTION

**STONE COLLECTION** 

18"x18"x1/8" (3mm) / 28 MIL WEAR LAYER

18"x 18"x1/8" (3mm) / 28 MIL WEAR LAYER





### PREMIUM WOOD VINYL PLANK CHEVRON

9-1/4"x 59-1/4"x 1/8" (3mm) / 28 MIL WEAR LAYER





Plank)

Specify L for Specify R for Left Plank (Angle Shown for Full Left

**Right** Plank (Angle Shown for Full Right Plank)





L298 nantucket



L299 santa fe

## **TRAVERTINE COLLECTION**

12"x 24"x1/8" (3mm) / 28 MIL WEAR LAYER





292 palermo



290 catania



291 milan

## **MINI WOOD COLLECTION**

12"x 24"x1/8" (3mm) / 28 MIL WEAR LAYER



282 olympic



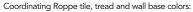
284 amazon




283 hunan



285 humboldt






### **COASTAL COLLECTION**





293 barcelona



Coordinating Roppe tile, tread and wall base colors for Northern Parallels Travertine and Coastal Collections:



12"x24"x1/8" (3mm) / 28 MIL WEAR LAYER

## NORTHERN PARALLELS

#### PREMIUM VINYL PLANK & TILE







Phthalate Free with 100% Virgin Materials

Formulated with non-phthalate plasticizers using 100% virgin materials, with over 50% of the raw materials sourced within a 100-mile radius.



Sustainable Solutions Made in the U.S.A. and meets GREENGUARD Gold and CHPS criteria.



**Premium Construction** Premium construction that can be recycled after use and offers a 20year commercial warranty.





Roppe products are easy to install & maintain using our Excelsior<sup>TM</sup> Products. Visit roppe.com for for the most current recommendations.



#### **Durable Wear Layer**

28 mil (.711mm) wear layer that exceeds ASTM F1700 spec for commercial use. C-Shield UV cured ceramic bead finish adds durability while resisting scuffing and traffic patterns on the surface while promoting ease of maintenance.



**Glue-Down Construction** Nominal 1/8" construction allows for flush installation with other 1/8" products. Available in 24 colors/patterns of 12" x 24", 18" x 18" tiles and a 9-1/4" x 59-1/4" plank.



**Single Price Point** All colors available at a Single Price Point.



Find the most current lineup of Roppe product folders online at roppe.com.









